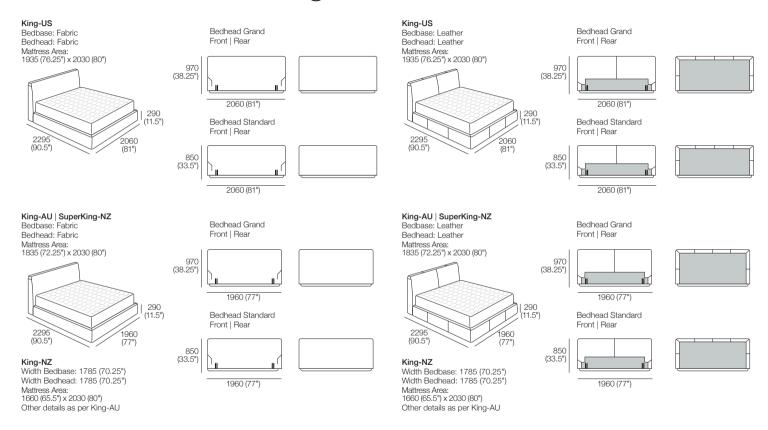
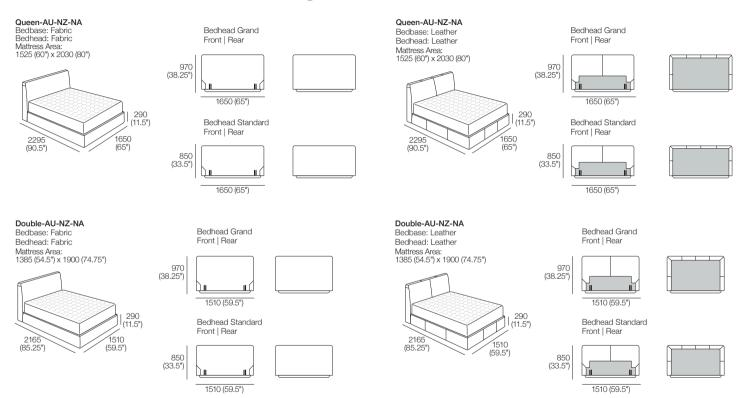


# Promenade Soft Storage Bed



Effective July 2023. Mattress sold separately. SleepPlus Mattresses fit to size on all King Living Beds. Bed & Mattress sizes comparable in country or region as indicated: Australia (AU) | New Zealand (NZ) | North America (NA / US) | Asia (SG). Mattress Area dimensions provided for compatibility check. Storage Beds: Mattress Weight Range & Gas Strut Recommendation by country or region as indicated. Leather detail indicated. Upholstery options may include tricot. King Living has a policy of continuous improvement, changes to products and specifications may be made without prior notice. Images and drawings are representative of design only. Accessories not included.

# Promenade Soft Storage Bed



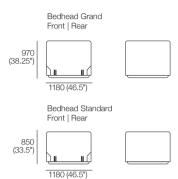
Effective July 2023. Mattress sold separately. SleepPlus Mattresses fit to size on all King Living Beds. Bed & Mattress sizes comparable in country or region as indicated: Australia (AU) | New Zealand (NZ) | North America (NA / US) | Asia (SG). Mattress Area dimensions provided for compatibility check. Storage Beds: Mattress Weight Range & Gas Strut Recommendation by country or region as indicated. Leather detail indicated. Upholstery options may include tricot. King Living has a policy of continuous improvement, changes to products and specifications may be made without prior notice. Images and drawings are representative of design only. Accessories not included.

# Promenade Soft Storage Bed

#### KingSingle-AU-NZ-NA

Bedbase: Fabric Bedhead: Fabric Mattress Area: 1055 (41.5") x 2030 (80")





#### KingSingle-AU-NZ-NA Bedhead Grand Bedbase: Leather Front | Rear Redhead: Leather Mattress Area: 1055 (41.5") x 2030 (80") 970 (38.25" 1180 (46.5") Bedhead Standard (11.5") Front | Rear 2295 (90.5") (46.5")850 (33.5")

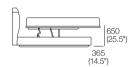
#### Accessing Storage | Bed-making



### Storage Bedbase encloses a generous storage compartment.



## **Storage Access**Engineered Steel Frame opens easily to access storage.



### Bed-making

1180 (46.5")

Engineered Steel Frame lifts further into the bed-making position and extends past the Bedbase.

### Mattress Weight Limits:

If you're using an existing mattress (or a mattress from another manufacturer/supplier) with your King Living Storage Bed, please adhere to the following mattress weight capacities:

Mattress   Recommended Gas Strut (N)		SleepPlus Mattress   Recommended Gas Strut (N)									
Weight Range	Gas Strut (N)	SleepPlus Mattress Guide	3000	6000	8000	9008	SleepPlus Mattress Guide	3000	6000	8000	9008
90-99kg (197-218lb)	2000 N	Australia   New Zealand   North America					North America				
80-89kg (175-196lb)	1800 N	King-AU   SuperKing-NZ	1000 N	1200 N	1400 N	1800 N	King-US	1000 N	1400 N	1400 N	2000 N
70-79kg (153-174lb)	1600 N	King-NZ	•	1200 N	1200 N	1800 N	Asia				
60-69kg (131-152lb)	1400 N	Queen-AU-NZ-NA	800 N	1000 N	1400 N	1600 N	King-SG	1000 N	1200 N	1200 N	1600 N
50-59kg (109-130lb)	1200 N	Double-AU-NZ-NA	800 N	800 N	•	•	Queen-SG	800 N	1000 N	1200 N	1400 N
40-49kg (86-108lb)	1000 N	KingSingle-AU-NZ-NA	800 N	800 N	•	•	SuperSingle-SG	800 N	800 N	800 N	1000 N
30-39kg (66-85lb)	800 N	Country or Region: Australia (AU)   New Zealand (NZ)   North America (NA / US)   Asia (SG)									

Effective July 2023. Mattress sold separately. SleepPlus Mattresses fit to size on all King Living Beds. Bed & Mattress sizes comparable in country or region as indicated: Australia (AU) | New Zealand (NZ) | North America (NA / US) | Asia (SG). Mattress Area dimensions provided for compatibility check. Storage Beds: Mattress Weight Range & Gas Strut Recommendation by country or region as indicated. Leather detail indicated. Leather detail indicated Upholstery options may include tricot. King Living has a policy of continuous improvement, changes to products and specifications may be made without prior notice. Images and drawings are representative of design only. Accessories not included.